

ALKATOUT Retractor

Expose your surgical field











Frankfurt

Registration and further information available online

https://www.uksh.de/kiel-school kiel.school@uksh.de

Registrations are accepted in the order in which they are received and are only final when the fee has been paid.

Course instructors

Prof. Thilo Wedel, Germany Dr. Bernd Holthaus, Germany Priv.-Doz. Dr. Günter K. Noé, Germany Priv.-Doz. Dr. Caroline Spüntrup, Germany Dr. Ingo von Leffern, Germany Dr. Prashant Mangeshikar, India Prof. Bhaskar Goolab, South Africa Dr. Lotte Clevin, Denmark Prof. Bruno van Herendael, Belgium Dr. Artin Ternamian, Canada Dr. John Morrison, USA

Information and Organisation

Saskia Struck Birte Schollmeyer Tel.: +49 431 500 21450 kiel.school@uksh.de https://www.uksh.de/kiel-school

Venue

Kiel School of Gynaecological Endoscopy Department of Obstetrics and Gynaecology University Hospitals Schleswig-Holstein, Campus Kiel Arnold-Heller-Str. 3, House B1 24105 Kiel, Germany














University Hospitals Schleswig-Holstein, Campus Kiel Department of Obstetrics and Gynaecology Kiel School of Gynaecological Endoscopy



Prof. Dr. med. Ibrahim Alkatout, M.A. Head of the Kiel School of Gynaecological Endoscopy Senior Consultant



<u>Prof. Dr. med. Nicolai Maass</u> <u>Director of the Dept. of Ob/Gyn</u>



Dr. med. Göntje PetersDeputy Head of the Kiel School of Gynaecological Endoscopy
Senior Consultant



Dr. med. Mohamed Elessawy Specialist of the Dept. of Ob/Gyn



Dr. med. Damaris FreytagSpecialist of the Dept. of Ob/Gyn



Dr. med. Johannes AckermannResident of the Dept. of Ob/Gyn



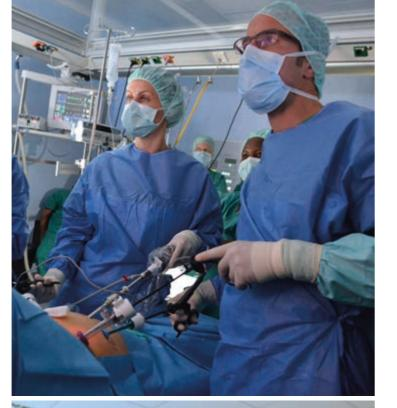
Prof. em. Dr. med. Dr. h.c. Liselotte Mettler Patroness of the Kiel School of Gynaecological Endoscopy



Saskia Struck
Office
Kiel School of Gynaecological Endoscopy



Birte Schollmeyer Office Kiel School of Gynaecological Endoscopy





Standard Training Courses in Gynaecological Endoscopy

10 th - 12 th February 2020	Language: German
11 th - 13 th May 2020	Language: English
02 nd – 04 th September 2020	Language: German

Focus	Access techniques, safety steps, adnexal surgery, diagnostic and operative hysteroscopy
Course length	3-day course
Morning	Live surgery and short lectures
Afternoon	Lectures and hands-on training on the hystero- and pelvitrainers. The hands-on training takes place on newly designed, authentic pelvitrainers according to a training programme ("Become an expert in four steps") developed in Kiel. The focus lies on spatial awareness, skill exercises, preparation training, cyst enucleation and the acquisition of different suturing techniques.
Registration fee	€850

Learning Targets

I. Fundamentals of operative hysteroscopy:

Preoperative diagnostics, problems and complications, action to be taken when complications occur. Resection of polyps, myomas and endometrial ablation on the hystero-trainer

II. Fundamentals of laparoscopy:

Application of pneumoperitoneum, alternatives at previously operated sites, action with obese or very slim patients, application of second puncture, optics

III. Procedure at:

Diagnostic laparoscopy, sterilization, endometriosis, ovarian cysts, ectopic pregnancy, salpingectomy, adnexectomy, myoma, enucleation and hysterectomy

IV. Risks and complications:

Prevention of complications, action to be taken when complications occur, previously operated sites, adhesions, radiation therapy, hernias

Specialised Advanced Training Courses

16 th – 19 th March 2020	Language: English
28 th September – 01 st October 2020	Language: English
26 th – 29 th October 2020	Language: German

Focus Uterus myomatosis, hysterectomy, myomectomy and endometriosis 4-day course The course includes a half-day intensive course in clinical anatomy and a live demonstration of specially prepared anatomical specimens in cooperation with the Institute of Anatomy Morning Live surgery and short lectures Lectures and hands-on training on the hystero- and pelvitrainers. The hands-on training takes place on newly designed, authentic pelvitrainers according to a training programme ("Become an expert in four steps") developed in Kiel. The focus lies on spatial awareness, skill exercises, preparation training, cyst enucleation and the acquisition of different suturing techniques.	Registration fee	€1,100
myomectomy and endometriosis 4-day course The course includes a half-day intensive course in clinical anatomy and a live demonstration of specially prepared anatomical specimens in cooperation with the Institute of Anatomy Morning Live surgery and short lectures	Afternoon	the hystero- and pelvitrainers. The hands-on training takes place on newly designed, authentic pelvitrainers according to a training programme ("Become an expert in four steps") developed in Kiel. The focus lies on spatial awareness, skill exercises, preparation training, cyst enucleation and the acquisition of different suturing
myomectomy and endometriosis 4-day course The course includes a half-day intensive course in clinical anatomy and a live demonstration of specially prepared anatomical specimens in cooperation	Morning	Live surgery and short lectures
	Course length	The course includes a half-day intensive course in clinical anatomy and a live demonstration of specially prepared anatomical specimens in cooperation
	Focus	

Learning Targets

I. Implementation of operative hysteroscopy:

Treatment of polyps, myoma, septum and synechia; endometrial ablation

II. Laparoscopy:

Myoma enucleation, LASH, TLH, extensive endometriosis, adhesions, lymphadenectomy, incontinence surgery, risks and complications including action to be taken

Participants receive a certificate of the German Society for Gynaecological Endoscopy (AGE) and a diploma of the Kiel School after successful completion of the course.

The courses are recommended by the National Academy for Gynaecology and the Schleswig-Holstein Medical Association.

Indo-German Training Course in Gynaecological Endoscopy

14th – 23th August 2020 Language: English

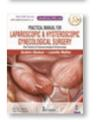
Morning	Live surgery and short lectures
Afternoon	Lectures, hands-on training on hystero- and pelvitrainers, virtual reality simulators, computer simulation, video sessions
Registration fee	Registration fee and further details are given in a separate announcement



The Art of Laparoscopic and Robotic Suturing
DE GRUYTER



Hysterectomy –
A Comprehensive Surgical
Approach, A step-by-step,
well-illustrated surgical description
of all hysterectomy techniques with
many interdisciplinary aspects,
Springer Science



Practical Manual for Laparoscopic and Hysteroscopic Gynecological Surgery, 3rd Edition, Jaypee Brothers



Endometriosis – A Concise Practical Guide to Current Diagnosis and Treatment, Endo-Press®